## ATC30, DIESEL GENSET



Powered by Cummins Engine 50Hz, 380V, 1500RPM

# BAGHDAD AL SALAM CO.

www.baghdadalsalam.com



### **STANDARD SPECIFICATION**

#### **Voltage Regulation**

Voltage regulation maintained within ±0.5%

- Between 0.8 and 1.0 lagging and unity
- From no load to full load
- At speed droop variation up to 4.5%

#### **Frequency Adjustable Ratio**

• Change load from 0-100%, within 1.0% (electric speed regulator), within 4.5% (mechanical speed regulator)

#### **Frequency Undulation**

- Load from 0-100%, Frequency undulation within 0.25%
- No load wire volts max undulation ratio within 1.8%
- Three phrase balanced load in the order of 5%

#### Effect factor of telecom

- TIF better than 50
- THF to BS4999 Part 40 better than 2%

#### Electromagnetism

In compliance with BS800 and VDE levels G and N

### **General Features**

- · Heavy-duty industrial diesel engine
- Brushless synchronous alternators: four-pole construction, dynamically balanced
- Prototype tested and production tested
- · Gen-set accepts rated load in one step
- 8-hour base mounted fuel tank
- Operation & Maintenance manual
- Special Integrated Steel Base tank and sprayed overall in gloss enamel paint
- · Canopy Color: Yellow, White and Green
- Optional weather-proof and sound attenuated enclosures available
- · Full range of accessories and options available
- · Battery Rack and batteries
- Manufactured in an ISO-9001 certified facility
- Backed by a world wide network of parts and service center

### CRITERION

ISO 9001:2000、ISO3046、ISO8528 BS4999 BS5000PT99、BS5514、AS1359, IEC34 UTE5100 VDE0530、CSA A22.2, CEMA, NEA



Genset model	ATC30
Power Output (PRP)	24 KW
	30 KVA
Power Output (ESP)	26.4 KW
	33KVA
Engine Model	4B3.9-G2 / X3.3G1
Alternator	EUROPEAN TYPE
Canopy Type	C30

- 1. Available in the following voltages:
  - 440/254-415/240V-400/230V-380/220V -220/127V -200/115V.
- 2. ESP: Standby Power-Standby duty operation under variable, without overload.
- 3. PRP: Prime Power-Continuous duty operation, under variable load 24/24-h-10% overload permissible 1 hour/12hours.
- 4. This generator works normally at 55° C with derating.



# ATC30, DIESEL GENSET

### **Cummins Engine**

#### **Designed with Safety in Mind**





The fully GMSC Range generator set powered by the Cummins engines which manufacturing in USA & UK Cummins water cooled Diesel engine, oil and fuel filter fitted, water separator, Lube-oil drain valve fitted.

### **GENSET SPECIFICATION**

**Cast Iron Skirted Block:** With main bearing supports betweeneach cylinder, for maximum strength and rigidity,low weight,and optimum crankshaft support.

**Compact Size:** For ease of installation and easy access for routine maintenance.

**Direct Fuel Injection System:** With high swirl intake ports for thorough mixing of air and fuel to provide low fuel consumption.

#### Forged Steel, I-Beam Cross Section Connecting Rods:

Withangle split cap-to-rod interface and capscrew attachment formaximum structural strength and ease of service.

**Starting :**24 volt negative earth. battery charging alternator 35 amp on engine. Cranking current 640 amps at 0  $^{\circ}$ c.

#### **Fuel System**

24 volt fail safe actuator. Spin-on paper element fuel filters with Bosch fuel pump injection system with integral

Electronic governor. Dual flexible fuel lines

And connectors. Standard fuel water separator.

### **GENSET SPECIFICATION**

Engine Model		4B3.9-G2 / X3.3G1	
Туре		4-cycle diesel engine	
Apiration		Natural	
Bore x Stroke	mm	102 x 120	
Compress the ratio		16.5:1	
Engine Speed	rpm	1500	
Continuous Rated Output /kw		26.4	
Oil Capacity	L	12	
Coolant Capacity	L	8	
Starting System		Electric - 24 volt DC	
Displacement	L	3.9	
Lubricant	L	9.5	
Battery Voltage /Capa	city	24VDC/100A/120	
Governing Type		Mechanical / Electrical	

#### Filters.

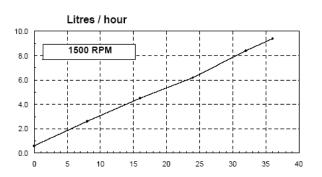
Air cleaner with dry element and restriction indicator. Spin full flow lube oil filter.

### Cooling

Oil cooler, Drain Tap

#### Exhaust System

Exhaust bystem		
Exhaust Gas Flow	m³/h	254
Exhaust Temperature	°c	410
Fuel System		
Fuel Consumption 100%	L/hr	6.7
Tank (L)		240



Company Address: Baghdad- Hai AL wahda-62 Street Mob: +964 7901 908806









### AC ALTERNATOR

### EUROPEAN TYPE GENERATOR END

EUROPEAN TYPE has a long history of producing high-guality reliable products for the power generation market. Their portfolio of high quality generator ends is

recognized as an industry standard. Alternator Technical Data

#### **European Type AC alternator**

- Brushless, self exciting
- Class 'H' insulation
- Standard degree of protection is IP23
- Self regulating
- With fan cooling
- Resist humid grease
- AC excitation, rotating rectification tube
- Stator grease insulation covered
- Rotator and excitation high polymer, Resist the corruption of oil and acid.
- Rotator balance is in accordance with BS5625 standard 12.5
- High-guality lubrication sealed long-time bearing
- Rotator silicon steel close tight

### Alternator Technical Data

10/00		
18/22		
Brushless		
Cast alloy aluminum		
Single, double shielded		
100% copper		
Reconnectable		
Class H		
2/3		
Full		
SX460 / R230		
± 1.5%		
Standard		
IP23		
NEMA, IEC, IEEE, CSA, BS		
A(U), B(V), C(W)		
<50		
PMG - optional		

### CONTROL PANELS

#### DEEPSEA ELCTRONICS CONTROL PANEL DSE-7320 / 7420

#### The Model 7320 / 7420 is an Automatic

Engine Control Module which has been designed to allow the OEM to meet demand for increased capability within the industry. The module has been designed to automatically start and stop the engine, indicating the operational status and fault conditions, shutting down the engine and indicating the engine failure by means of a graphical LCD display and a flashing LED on the front panel. Selected operational timers and

alarms can be adjusted by the customer.

**Configuration** of the module can be carried out manually utilising the front panel editor, or alternatively by PC, using the 7320 / 7420 software. Operation of the module is via pushbuttons mounted on the front panel with STOP, AUTO and MANUAL modes.

A further pushbutton provides an LCD DISPLAY SCROLL function to view the instrumentation.

#### Multiple alarm channels

- Under/Over speed
- Charge alternator failure
- Emergency stop
- Low oil pressure
- High engine temperature
- Fail to start
- Fail to come to rest
- Loss of speed sensing signal

#### **Digital Inputs**

- Emergency Stop A N/C DC positive input
- 5 fully configurable warning or shutdown inputs.

#### Metering

Generator Volts L1-N, L2-N, L3-N Generator Volts L1-L2, L2-L3, L3-L1 Generator Amps L1, L2, L3 Generator Frequency Hz Engine Speed RPM Engine Oil Pressure (PSI & Bar) Engine Temperature ( $^{\circ}C \otimes ^{\circ}F$ ) Plant Battery Volts Engine Hours Run

#### FEATURES

- Micro-processor based design
- Fully PC or front panel configuration
- Automatic engine starting & stopping
- Automatic shutdown on fault condition

Custom graphical icon type display Provide s engine

- and
- generator instrum

entation

Provide

s enaine alarms

and status

- information
- LED & LCD alarm indication
- Compatible with 5200, 5300 and 5500 series modules for easy upgrade path.

Control Panel By:



Company Address: Baghdad- Hai AL wahda-62 Street Mob: +964 7901 908806







### **OPTIONAL FEATURES**

- Low fuel level alarm shutdown
- Automatic Fuel Filling System
- Engine Oil Heater
- Remote Radiator
- Charge Voltmeter
- Charge Ammeter
- Critical Silencer
- ► PMG
- Tool Kit
- Residential

Silencer

- Auto Transfer Switch (ATS)
- Earth Fault Relay
- Remote Monitor
  Interface
- Protection for Alarm Module & Auxiliary Relay
- Parallel Control Panel
- Circuit Breaker MCCB & ACB
- Remote Control Panel





DAE-550 Parallel Control Panel system



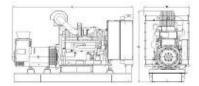
- Protection for Alarm Module & Auxiliary Relay
- Circuit Breaker MCCB & ACB
- Mains auto-charger
- Engine/Alternator Heaters
- Trailer
- Enclosures or Soundproof Canopy
- Manual Sump Oil Drain Pump
- Packing-Export Box
- And More

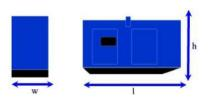
#### **Voltage Connections**

277/480V,3 Phase 254/440V,3 Phase 240/416V,3 Phase 230/400V,3 Phase 220/380V,3 Phase 127/220V,3 Phase 115/200V,3 Phase 110/190V,3 Phase



### DIMENSIONS





### **Open Model Excluding option** Overall size (L\*W\*h), mm: 1650\*750\*1446 Weight (kg):800

DSE-7320 Remote

Control Panel

Enclosure Unit Overall size (L\*W\*h), mm: 2450\*1050\*1500 Weight (kg) :1238



In line with our policy of continuous product development, we reserve the right to change specification without notice.

Company Address: Baghdad- Hai AL wahda-62 Street Mob: +964 7901 908806

E-mail: baghdadalsalamco@yahoo.com , info@baghdadalsalam.com